# EC Woods

for stylish outdoor living • 2023 FURNITURE COLLECTION

MADE WITH


SUSTAINABLE LUMBER

ecwoutdoorfurniture.com

MADE IN THE USA

# CALISTOGA





Our seating design experts carefully analyzed every width, depth and angle as they developed the CALISTOGA. These versatile sections allow you to set up your patio seating just the way you want it. The arm chair is free standing. Put a left arm and right arm chair together for a love seat or add a no-arm chair in the middle for a sofa. You can add multiple no-arm chairs for a sofa as long as you wish.

NOTE: For information on cushions, contact your dealer.







**Arm Chair** 34"w x 35"d x 33"h

**Left Arm Chair** 30"w x 35"d x 33"h

Right Arm Chair 30"w x 35"d x 33"h

**No Arm Chair** 26"w x 35"d x 33"h

**Coffee Table** 50"L x 24"d x 18"h

**End Table** 23"L x 24"d x 18"h

Ottoman 24"w x 26"d x 15½" h with cushion

# TACOMA BAR COLLECTION











Drift Wood Gray/Black with metal fronts

### Tacoma Bar

### Dimensions:

20" | x 29" d x 42" h 34" | x 29" d x 42" h 48" | x 29" d x 42" h 60" | x 29" d x 42" h









The ultimate in entertaining guests...

Our Tacoma Bar modules offer unlimited design possibilities.

- 6 stylish, highly versatile modules
- 20" bar, 34" bar, 48" bar, 60" bar (inside corner, outside corner)
- Customize any space to create the perfect entertainment area. From a simple one piece stand alone bar to a complex bar with unlimited lengths and shapes.
- Any space indoors or outdoors is sure to become your entertainment hotspot.



Brazilian Walnut/Birch Wood with metal fronts and metal upper panel option







### Umbrella Support (option)

Available for Tacoma bar, the Umbrella Support (option) attaches to the back side of the bar.

visit ecwoutdoorfurniture.com and click the information tab for popular bar layouts with measurements





Tacoma Saddle Barstool Height Options: counter – 24" bar – 30"





Wine Glass Rack (option) shown in Black



# TACOMA BAR COLLECTION

















### ACADIA C O L L E C T I O N





### **Acadia Table**

### **Height Options:**

coffee table – 18" dining – 30" counter – 36"

### **Top Sizes:**

39" x 46" 39" x 58" 39" x 70" 39" x 94"\* \*requires umbrella support option

### **Acadia Chair**

### **Height Options:**

dining – 18" counter – 24" bar – 30"

### **Acadia Swivel Chair**

### **Height Options:**

dining - 171/4" counter - 24" bar - 30"



### Umbrella Support (option)

Available for Acadia tables, the Umbrella Support (option) attaches to the table.

### Includes:

- power cord hole (for lighted umbrella)
- locking knob (to keep umbrella in place)

# FREEPORT OLLECTION



The FREEPORT Collection offers comfortable seating with a contoured seat and back.

We have incorporated a simple yet sleek and polished design able to be enjoyed for years to come.

Choose the FREEPORT for your next dining experience with family and friends.



### Freeport Table

Height Options: dining - 301/4" counter - 361/4"

**Top Sizes:** 39" x 39" 39" x 61" 39" x 72"

### **FREEPORT Chair**

Height Options dining – 18" counter – 24" bar – 30"

### Freeport Swivel Chair

Height Options dining – 18" counter – 24" bar – 30"

# PORT ROYAL COLLECTION







### **Port Royal Table**

Height Options:Top Sizes:dining  $-30^{\circ}$  $30^{\circ}$  roundcounter  $-36^{\circ}$  $42^{\circ}$  roundbar  $-41\frac{1}{4}^{\circ}$  $48^{\circ}$  round

### **Port Royal Chat Table**

**Dimensions:** 42"w x 20"h



Chat Table shown with Liberty Rockers.

# PORT ROYAL



Port Royal Chair Height Options: dining – 18" counter – 24" bar – 30"



# ST. CROIX







### St. Croix Table

### **Height Options:**

dining - 30" counter - 36" bar - 42"

### **Top Sizes:**

40" x 48" 40" x 60" 40" x 72" 40" x 96"

### St. Croix Bench

48"w x 111/4"d x 171/4"h 60"w x 111/4"d x 171/4"h 72"w x 111/4"d x 171/4"h 96"w x 111/4"d x 171/4"h

# ST. CROIX COLLECTIO

### St. Croix Chair

**Height Options:** dining - 171/4" counter - 24" bar - 30"

### St. Croix **Swivel Chair**

**Height Options:** dining - 171/4" counter - 24" bar - 30"



# SHAWNEE





The contoured seat and back make this a great chair to just relax in. The SHAWNEE with its arched back is perfect for those who prefer a traditional style. The SHAWNEE CONTEMPORARY satisfies the increasingly popular modern styling. Shown with the Tacoma table.

### Shawnee and Shawnee Contemporary Chair

Height Options dining - 17½" counter - 23½" bar - 29½"



Shawnee
Aruba Blue/ Antique Mahogany/
Bright White Black

### Shawnee and Shawnee Contemporary Swivel Chair

Height Options dining – 17½" counter – 23½" bar – 29½"



Shawnee Contemporary
Black/ Natural Teak/
Bright White Bright White

# **TACOMA**





### Tacoma Table

**Height Options:** coffee table – 18" dining - 30"

Top Sizes:

40" x 48" 40" x 60"

40" x 72"

\*requires umbrella



coffee table

Drift Wood Gray



### **Umbrella Support** (option)

Available for Tacoma tables, the Umbrella Support (option) attaches to the table.

#### Includes:

- · power cord hole (for lighted umbrella)
- locking knob (to keep umbrella in place)

# TACOMA COLLECTION





### **Tacoma Chair**

Height Options: dining – 171/4" counter – 24" bar – 30"



**dining height**Drift Wood Gray/Black

### **Tacoma Swivel Chair**

Height Options: dining – 171/4" counter – 24" bar – 30"



dining height



counter height

all swivel chairs shown in Light Gray/Black



bar height

## ADIRONDACK








### ADIRONDACK C H A I R S










# ADIRONDACK CHAIRS & OTTOMANS






Achieve the full Adirondack experience with our new OTTOMANS. Built for comfort in mind, these are the perfect resting spot for your tired feet with a contoured and stylish design. The OTTOMANS are durable with foldable functionality. They are easy to transport and can even be stored underneath the chair.

Kick your feet up even more with the option of the adjustable height OTTOMAN.







## BERKSHIRE





### **Berkshire Rocker**


**Dimensions:** 26"w x 34"d x 42½"h **Seat Size:** 20"w x 19½"d x 15"h



# LIBERTY







To truly experience the beauty of this stylish rocker, you have to try it out.

When you sit in it, you'll realize that there's much more than meets the eye. All aspects of it have been ergonomically designed by seating experts for maximum comfort. Everything from the contours and angles of the seat and back, to the height of the seat and arms contribute to the ultimate in relaxation.





## ADDITIONAL





### Asheville End Table

12"w x 19½"d x 23½"h

Weathered Wood/ Bright White



Jan's End Table

143/4"w x 22"d x 201/4"h

Birch Wood/ Black



Mitchell End Table

21½" round x 22"h

Black



Oval End Table

 $14\frac{3}{4}$ "w x 22"d x 20 $\frac{1}{4}$ "h

Blue



Herb & Flower Patio Planter

with Corrugated Metal Sides

**Double:** 28"w x 17"d x 16½"h (shown) **Single:** 17"w x 17"d x 16½"h

Black


# COLOR



### Regular



### Tropical



### **Premium**





your local authorized dealer is:

